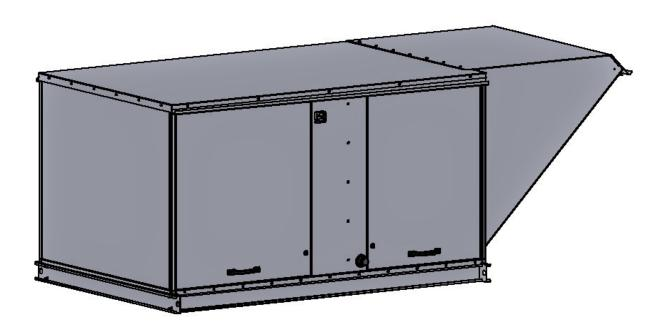


Gas-Fired Tempered Make-Up Air Unit

Model:

T3-6200-230-1

1-Phase, 230V, 5.00 HP, Belt driven with Motorized Damper and 15" Blower. MAX 6,200 CFM



Tel: (440) 365-4567

Fax: (440) 365-2100

www.naksinc.com







T3-HOX Direct Fired (681 lbs.)

Supply Motor:

Model L1410T, 5.00 HP, 230-1-60, 23.0 FLA, ODP (Open Drip Proof)

Supply Motor Pulleys:

Part Type	<u>Qt</u> y	Browning #	Turns Out
Blower Pulley	1	MA65 x 1	
Motor Pulley	1	1VP44 x 1-1/8	1.0

Burner:

Min Output BTU: 30,000 BTU/Hr Max Output BTU: 750,000 BTU/Hr

Size: 12" long Gas Type: Natural

Supply Performance:

Volume: 6200 cfm Volume Range: 3200-6200 cfm

RPM: 1022 TS: 4147 ft/min SP: 1.80" w.g.

0.50" Ext. + 0.80" Int. + 0.50" Opt.

BHP: 3.72

Heating Schedule:

Altitude: 0'

Winter Entering Air Dry Bulb Temp: 0°F

Temp Rise: 100°F Output BTU: 638,000 Input BTU: 694,000

BTUs BASED OFF STANDARD AIR DENSITY

Supply Installation Information:

Gas Inlet Pressure: 14 in. w.c. - 1 p.s.i.

Insurance: FM/ETL

Unit Main Input: 31.75 Amps MCA, 50 Amps MOP, 230 V,

8 AWG Wire Min.

Supply Unit Voltage: 230v-1ph-60hz

Construction Features

Housing constructed of heavy-duty unpainted G90 galvanized steel • Forward curved centrifugal blower wheel • Vibration isolation • Adjustable drive assemblies • Adjustable motor mount • Ball bearing motors • Heavy duty, pre-lubricated bearings L10 rated for 100,000 hours of operation • Static resistant belts • Service doors on both sides • Horizontal & down discharge • Large intake area ensures low pressure drop across unit • Electronic Burner Profiler System automatically adjusts for any airflow - no manual setting required! • Weatherproof safety disconnect switch • Modular design provides design flexibility • Fully insulated casing

Blower:

15" forward curved, centrifugal blower. Permanently lubricated ball bearings. Galvanized finish. 1" shaft. 1,800 max. RPM. Used in heated and non-heated supply fans.

Temp Control:

Maxitrol Series 14 • 40-90°F Discharge Temp Control • Field Wired On/Off Start Command; Temperature set point dial @ main/unit panel.

Intake:

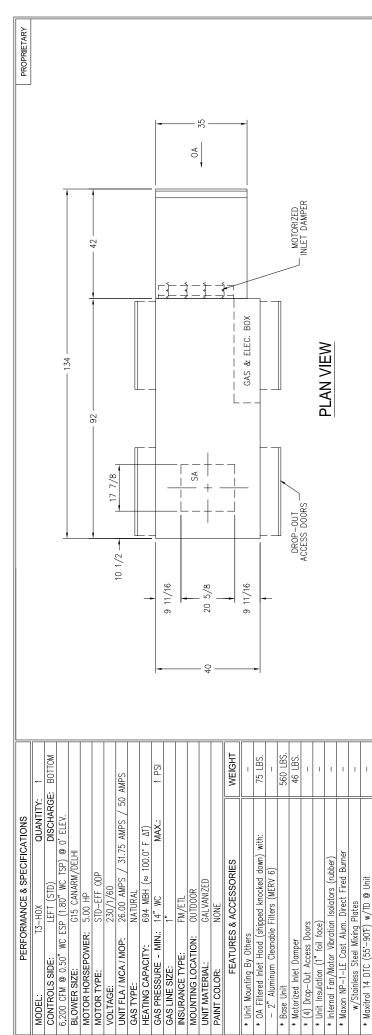
Sloped Filtered Intake for T3 Modular Heater. 35" Wide x 42" Long x 33" High. Includes 2" MV EZ Kleen Metal Mesh Filters.

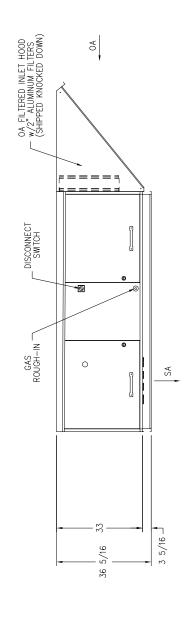
Filters:

4x MV EZ Kleen Metal Mesh Filter. 16"x 25"x 2" Used for heater and supply fan intakes.

Selected Options:

- Motorized Inlet Damper 23"W x 28-3/4"H for T3 Modular Heating Units w/Extended Shaft, Standard Galvanized Construction, 3/4" Rear Flange, LMX24-3-S Belimo Actuator Included (with end switch)
- Low Fire Start. Allows the burner circuit to energize when the modulation control is in a low fire position.





* EL5 Circuit — No Remote Control Panel, Fan Enable Jumper, & MWS (heat enable)

(meets NEMA 1,2,3,3R,3S,4,5 & 12 requirements)

* Main Control Panel

* Auto-Profiler System

* Direct Spark Ign. w/Flame Rod Burner Supervision

* Non-Fused Disconnect Switch * Mild Weather Stat

CONTROLS SIDE VIEW

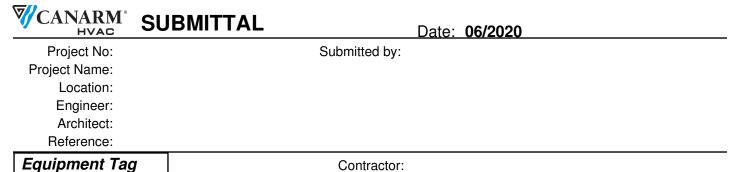
681 LBS.

TOTAL APPROXIMATE WEIGHT:



	TAG:	SCALE:	T3-6200-230-1
ı	T3-H0X	06-2020	
	MODEL:	DATE:	DRAWING NO.
	Ι	BMA	
PROJECT NAME:	REF. NO /JOB NO.	DRAWN BY:	CERTIFIED BY:
DESCRIPTION OF REVISION	ı	ı	1
β	-	-	1
DATE	ı	1	1
REV	-	1	1

NONE ı

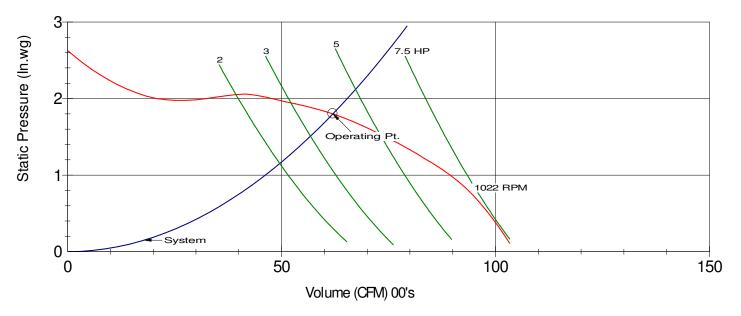


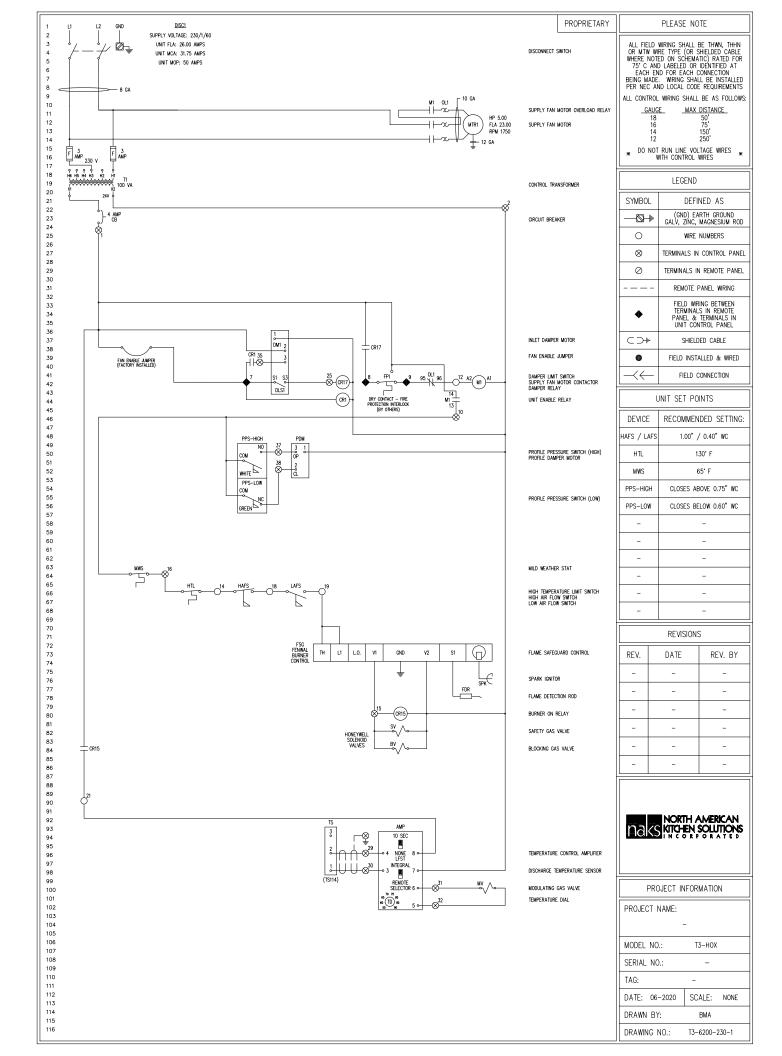
Contractor:

Model Informa	tion										
Model:	G15	, j			Part Number:			78			
CFM:	6200	Shaft Diameter:		1	1 Unit Weight:			56			
SP:	1.8			Wheel Diameter:		15.5 Ship Weight:		62			
RPM: 1022		Tip Speed:			4147 FPM						
BHP: 3.72		Static Efficiency:			47 Elevation:			0			
			0	Outlet Velocity: 3020 FPM		Temperature:		70			
Sound Data	63	125	250	500	1000	2000	4000	8000	(Hz)	LwA:	86
Sound Power Level @ Frequency, re: 10^-12 Watts	86	93	87	84	80	76	71	66	(dB)	SONES:	25.3
Ducted inlet or ducted outlet dBA @5 ft. 75 Ducted inlet and ducted outlet dBA @5 ft. 55									ted inlet	and ducted	d outlet dBA @5 ft. 55

Performance Curve

DELHI Model G15 CFM=6200 SP=1.8 BHP=3.72 S. Eff=47% RPM=1022



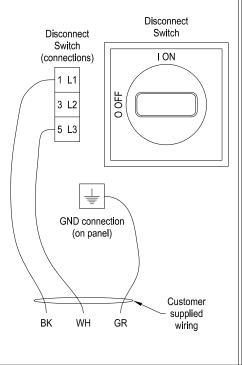


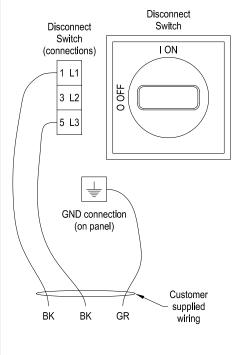


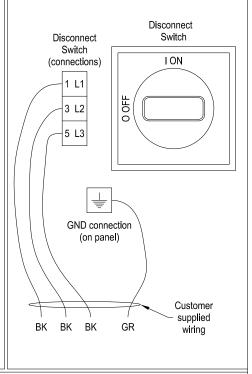
115-1-60

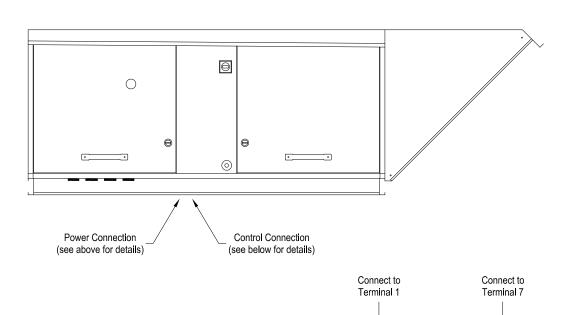
208/230-1-60

208/230/460/575-3-60











PROJECT NAME:	NAKS T1-T5 DIRECT FIRED MUA INSTALLATION WIRING						
REF. NO./JOB NO.:	_	MODEL:	T1-T5	TAG:	_		
DRAWN BY:	_	DATE:	06-2020	SCALE:	NONE		
CERTIFIED BY:		DRAWING	NO.:	T1-T5_INSTAL	L		

Fan Switch / Interlock Field provided BY OTHERS