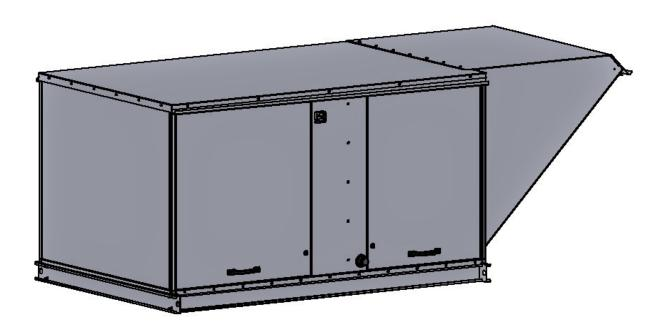


Gas-Fired Tempered Make-Up Air Unit

Model:

T4-8100-460-3

3-Phase, 460V, 5.00 HP, Belt driven with Motorized Damper and 18" Blower. MAX 8,100 CFM



Tel: (440) 365-4567

Fax: (440) 365-2100

www.naksinc.com







T4-HOX Direct Fired (872 lbs.)

Supply Motor:

Model DTP0054, 5.00 HP, 460-3-60, 6.80 FLA, ODP (Open Drip Proof)

Supply Motor Pulleys:

Part Type	<u>Qt</u> y	Browning #	Turns Out
Blower Pulley	1	MB103 x 1	
Motor Pulley	1	1VP50 x 1-1/8	2.5

Burner:

Min Output BTU: 43,000 BTU/Hr Max Output BTU: 1,125,000 BTU/Hr

Size: 18" long Gas Type: Natural

Supply Performance:

Volume: 8100 cfm Volume Range: 3700-8100 cfm

RPM: 774 TS: 3749 ft/min SP: 1.90" w.g.

0.50" Ext. + 0.80" Int. + 0.60" Opt.

BHP: 4.60

Heating Schedule:

Altitude: 0'

Winter Entering Air Dry Bulb Temp: 0°F

Temp Rise: 100°F Output BTU: 834,000 Input BTU: 906,000

BTUs BASED OFF STANDARD AIR DENSITY

Supply Installation Information:

Gas Inlet Pressure: 14 in. w.c. - 1 p.s.i.

Insurance: FM/ETL

Unit Main Input: 10.10 Amps MCA, 15 Amps MOP, 460V,

14 AWG Wire Min.

Supply Unit Voltage: 460v-3ph-60hz

Construction Features

Housing constructed of heavy-duty unpainted G90 galvanized steel • Forward curved centrifugal blower wheel • Vibration isolation • Adjustable drive assemblies • Adjustable motor mount • Ball bearing motors • Heavy duty, pre-lubricated bearings L10 rated for 100,000 hours of operation • Static resistant belts • Service doors on both sides • Horizontal & down discharge • Large intake area ensures low pressure drop across unit • Electronic Burner Profiler System automatically adjusts for any airflow - no manual setting required! • Weatherproof safety disconnect switch • Modular design provides design flexibility • Fully insulated casing

Blower:

18" forward curved, centrifugal blower. Permanently lubricated ball bearings. Galvanized finish. 1" shaft. 1,450 max. RPM. Used in heated and non-heated supply fans.

Temp Control:

Maxitrol Series 14 • 40-90°F Discharge Temp Control • Field Wired On/Off Start Command; Temperature set point dial @ main/unit panel.

Intake:

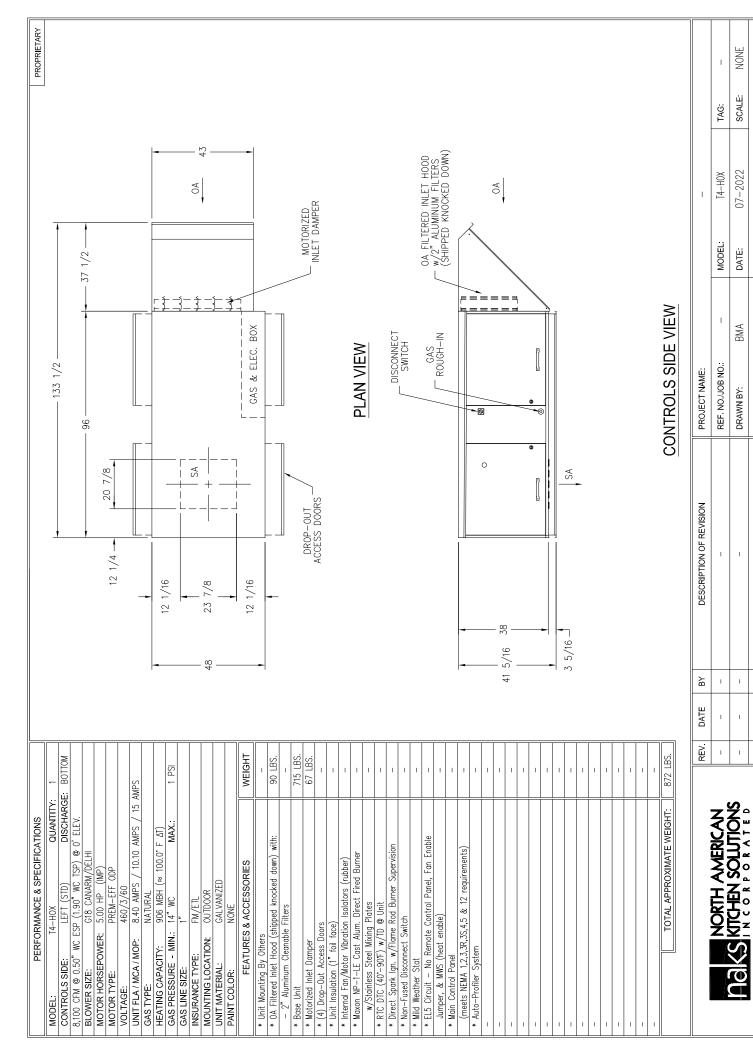
Sloped Filtered Intake for T4 Modular Heater. 43" Wide x 37-1/2" Long x 38" High. Includes 2" MV EZ Kleen Metal Mesh Filters.

Filters:

6x MV EZ Kleen Metal Mesh Filter. 16"x 20"x 2" Used for heater and supply fan intakes.

Selected Options:

- Motorized Inlet Damper 24"W x 36-3/4"H for T4 Modular Heating Units w/Extended Shaft, Standard Galvanized Construction, 3/4" Rear Flange, LMX24-3-S Belimo Actuator Included (with end switch)
- Low Fire Start. Allows the burner circuit to energize when the modulation control is in a low fire position.



NONE

07-2022

DATE

BMA

1

T4-8100-460-3 SCALE:

DRAWING NO.

CERTIFIED BY: DRAWN BY:



Date: 07/2022 Page 1 of 2

Project No: Submitted by:

Project Name: Location: Engineer:

Architect: Reference:

Equipment Tag

Contractor:

Model Information

Model: G18 Part Number: 9005493

CFM: 8100 Shaft Diameter: 1 Unit Weight: 87 SP: 1.9 Wheel Diameter: 18.5 Ship Weight: 99

RPM: 774 Tip Speed: 3749 FPM

BHP: 4.6 Static Efficiency: 53 Elevation: 0

Outlet Velocity: 2825 FPM Temperature: 70

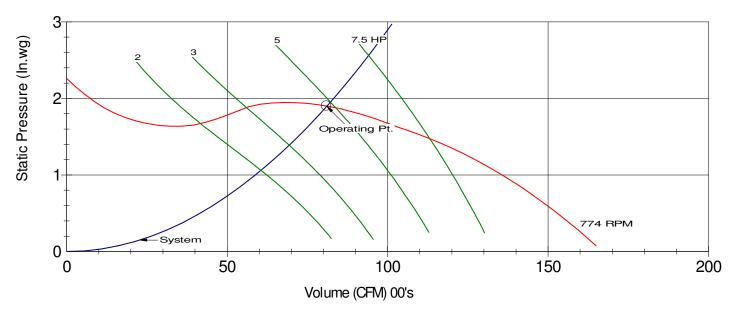
Sound Data 63 125 250 2000 500 1000 4000 8000 (Hz) LwA: 82 Sound Power Level @ Frequency, re: 10^-12 Watts 88 86 82 80 76 73 69 66 (dB) SONES: 19.9

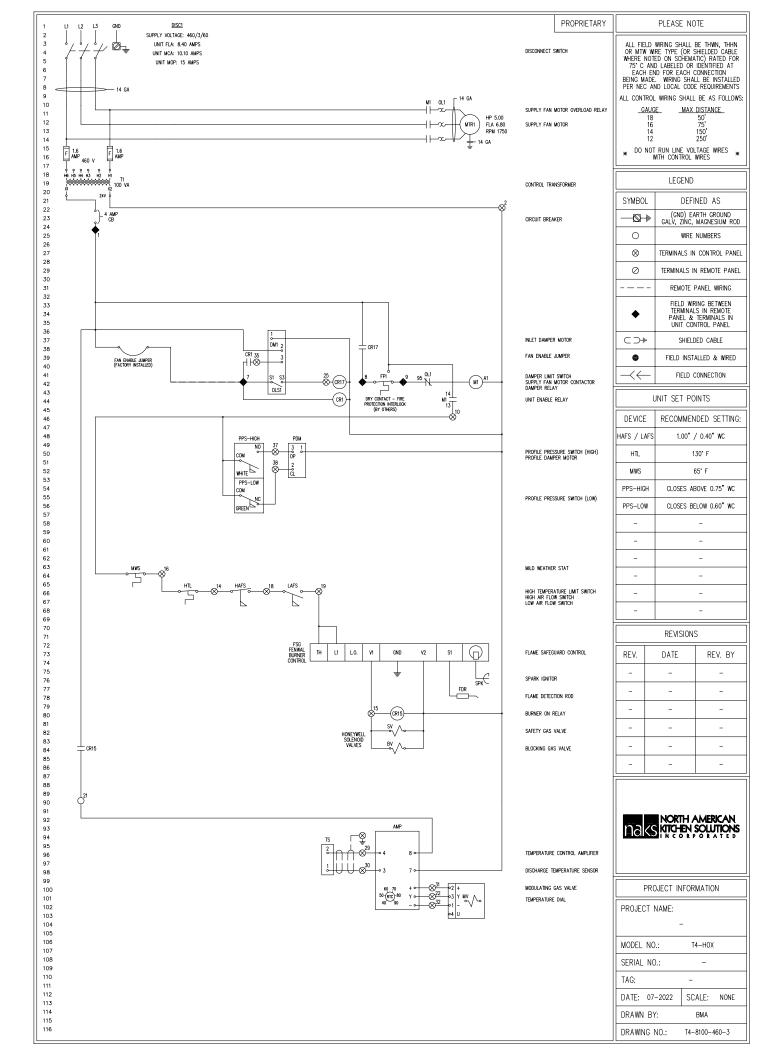
Ducted inlet or ducted outlet dBA @5 ft. 71

Ducted inlet and ducted outlet dBA @5 ft. 51

Performance Curve

DELHI Model G18 CFM=8100 SP=1.9 BHP=4.6 S. Eff=53% RPM=774



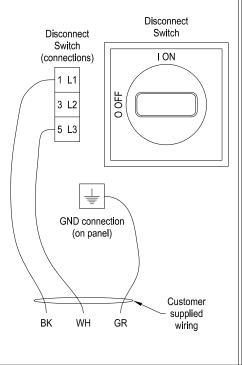


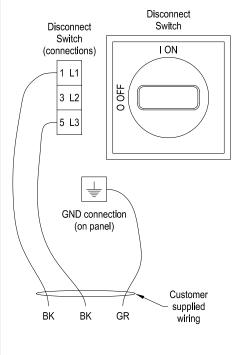


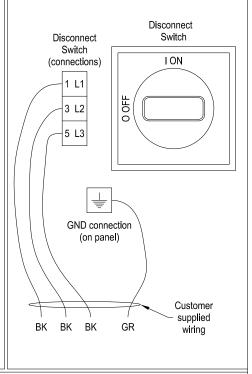
115-1-60

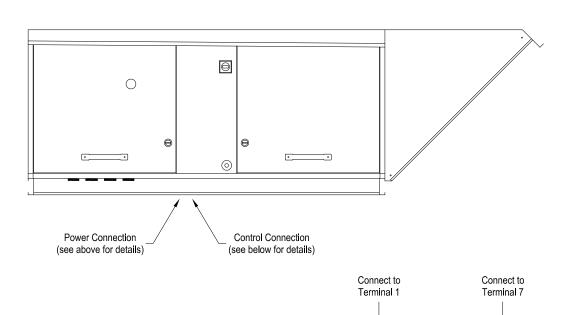
208/230-1-60

208/230/460/575-3-60











PROJECT NAME:	NAKS T1-T5 DIRECT FIRED MUA INSTALLATION WIRING					
REF. NO./JOB NO.:	_	MODEL:	T1-T5	TAG:	_	
DRAWN BY:	_	DATE:	06-2020	SCALE:	NONE	
CERTIFIED BY:		DRAWING NO.: T1-T5_INSTA		L		

Fan Switch / Interlock Field provided BY OTHERS